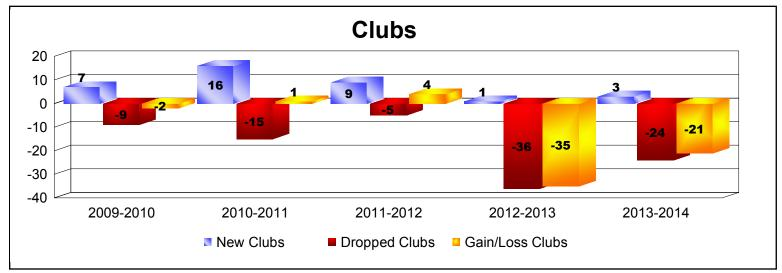
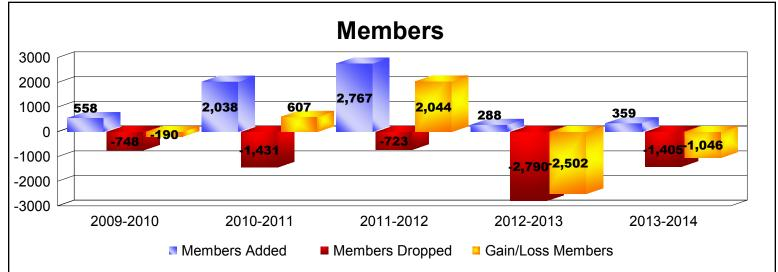
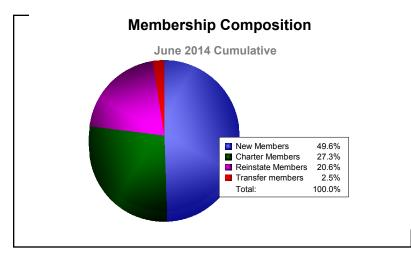
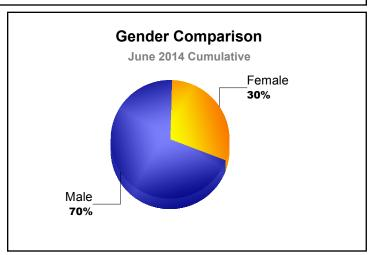
District 321A1 As of June 2014 Cumulative

Year	New Clubs	Dropped Clubs	Gain/ Loss Clubs	New Members	Charter Members	Reinstate Members	Transfer Members	Total Member Added	Total Members Dropped	Gain/ Loss Members
2009-2010	7	-9	-2	344	169	31	14	558	-748	-190
2010-2011	16	-15	1	836	372	736	94	2038	-1431	607
2011-2012	9	-5	4	2242	202	313	10	2767	-723	2044
2012-2013	1	-36	-35	223	20	25	20	288	-2790	-2502
2013-2014	3	-24	-21	178	98	74	9	359	-1405	-1046
Average	7	-18	-11	765	172	236	29	1202	-1419	-217









MBR0065 Page 1 of 1 9/2/2014 12:30:21PM